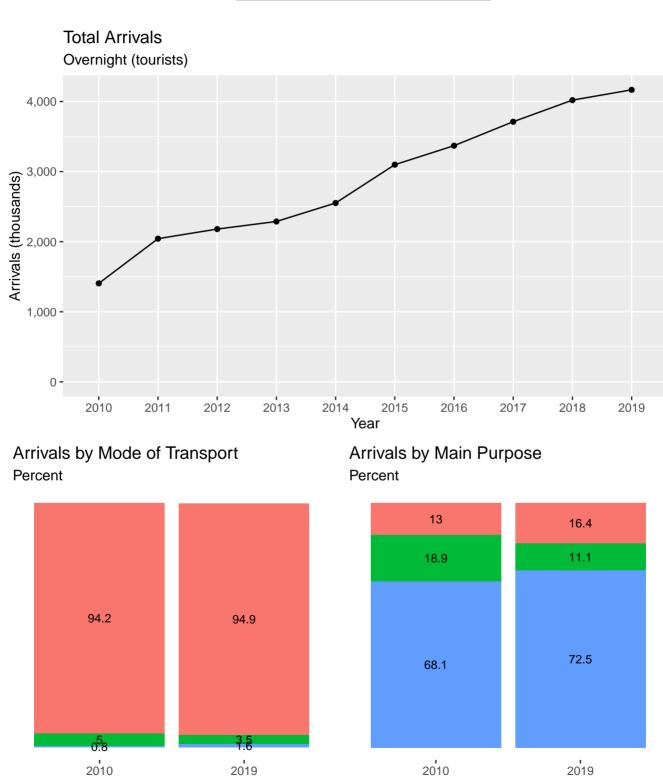
COLOMBIA

NOTE: Please interpret with caution. For the full data set, including metadata and footnotes, please refer to the UNWTO Database and the Methodological Notes to the UNWTO Database, available through the UNWTO website

INBOUND TOURISM



Year

Other Personal

Vacation

Business

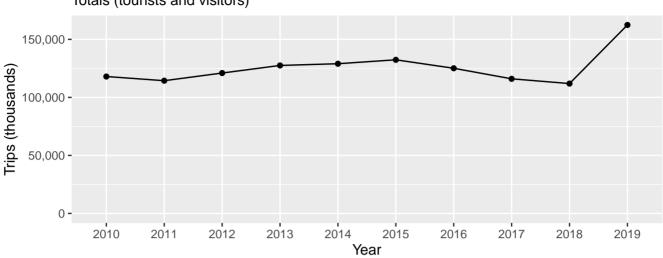
Year

Land

Water

DOMESTIC TOURISM

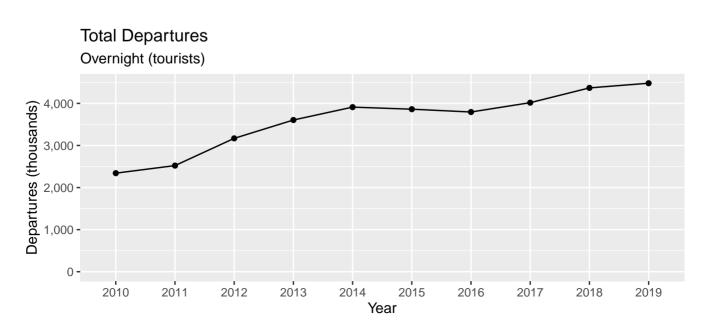
Total Domestic Trips
Totals (tourists and visitors)



Domestic Accommodation Totals

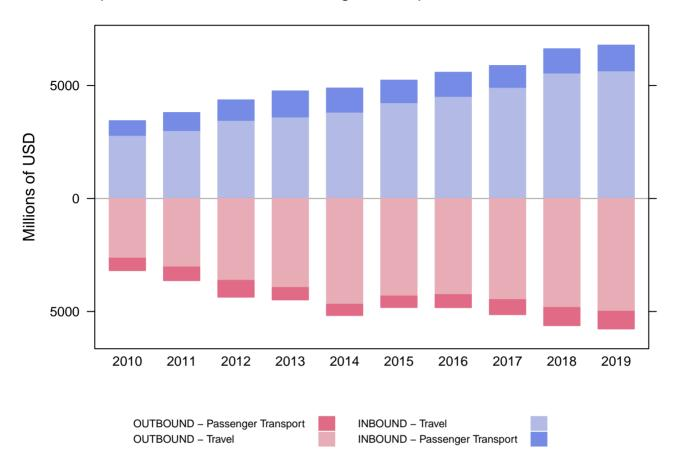
Information has not been provided for more than one year during the 2010–2019 period.

OUTBOUND TOURISM



EXPENDITURE

Total Expenditure: Travel and Passenger Transport



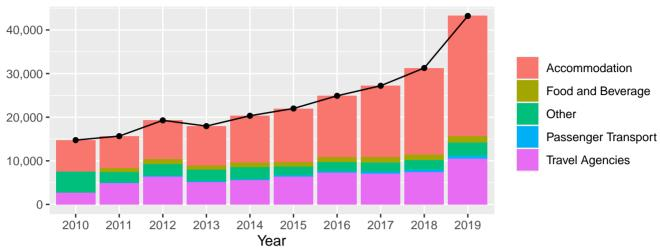
Total Expenditure: Travel only

No information has been provided on the disaggregation of Travel expenditure for the 2010–2019 period.

TOURISM INDUSTRIES

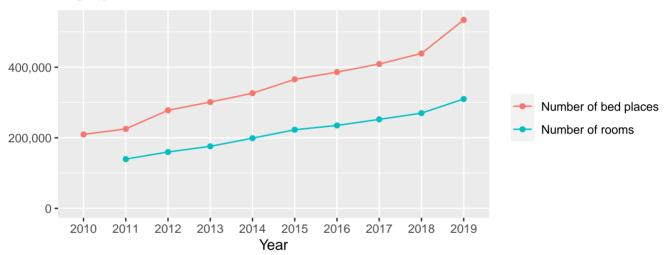
Total number of establishments

Line indicates the total reported



Total number of rooms and bed places

In Units

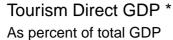


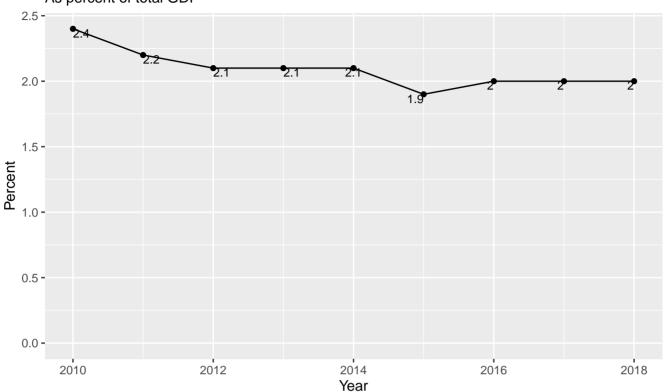
EMPLOYMENT

Employment in tourism

No information has been provided for more than one year during the 2010–2019 period.

MACROECONOMIC INDICATORS





* The data correspond to Tourism GVA (direct) as a percentage of total GVA. 2017–2018 Provisional values

Tourism Expenditure over Total GDP Inbound and Outbound

